

Online Payment of Bill Against Gas Consumption for Bangalore

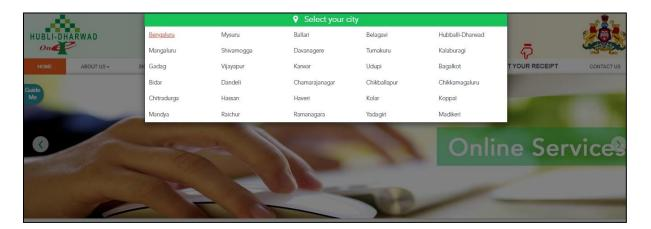
Table of Contents

1.	URL	2
2.	Register	2
	Login	
	Service	=



1. URL

- Citizen will first visit www.karnatakaone.gov.in website.
- On the home page, select city as "Bangalore".



2. Register


Enter all the details to get User Id and password





3. Login

• Enter User Credentials for Login



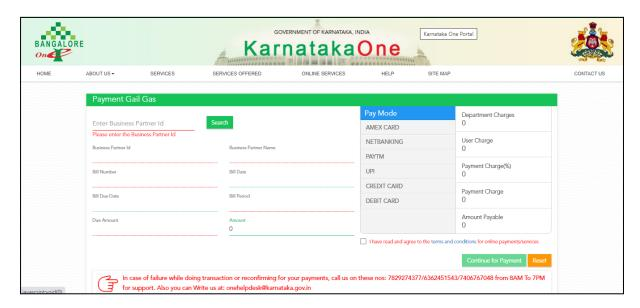
4. Service

 Select "Payment of Bill Against Gas Consumption" from the list of available services.

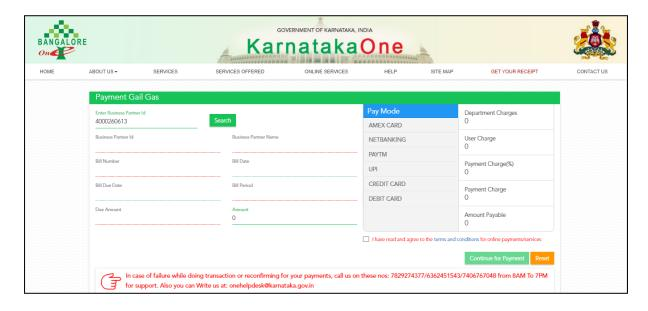




• Application will be redirected to "Payment Gil Gas" page.



- Enter valid Business Partner Id given by department of individual customer.
- Click on search icon to fetch the details of customer.

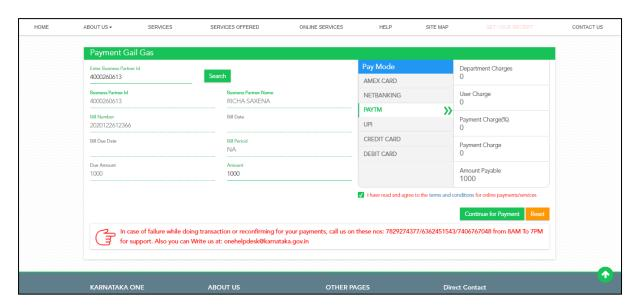




- Mention Applicant details.
- It includes Business partner Id, Business partner Name, Bill Number, Date, Bill period and Amount to be paid.

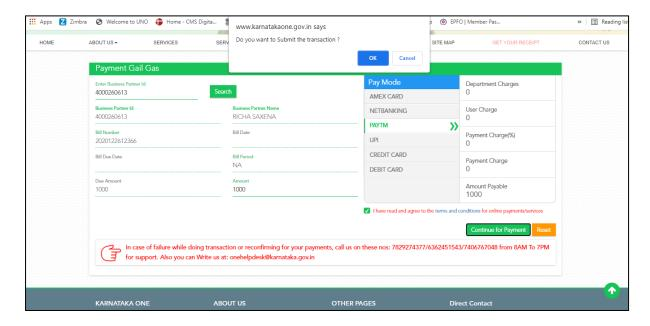


- Available pay modes are Amex card, Net banking, Paytm, UPI, Debit card and Credit card.
- Select the desired 'Pay Mode' from the Pay mode grid.
- Click 'terms and conditions' checkbox.
- Click on "Continue for Payment".





• Click "OK" to submit the transaction.



• Payee will be redirect to payment gateway. Payee will enter card / bank detail and proceed further with payment.

